LESSON 6 REASONING


NAME _____

Place a circle around the one that is not like the others.

Scan the QR Code to check your answers.




1










2









3













