

MARVELOUS

MATH









First Grade Standards:


Number & Operations in Base Ten Understand place value.

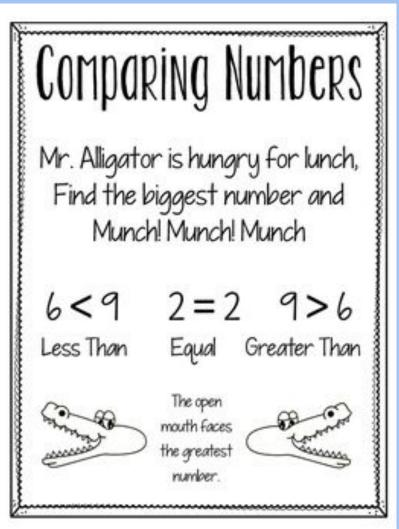
1.NBT.B.3 Compare two two-digit numbers based on meanings of the tens and ones digits, recording the results of comparisons with the symbols >, =, and <.


I can tell the number which is less than.

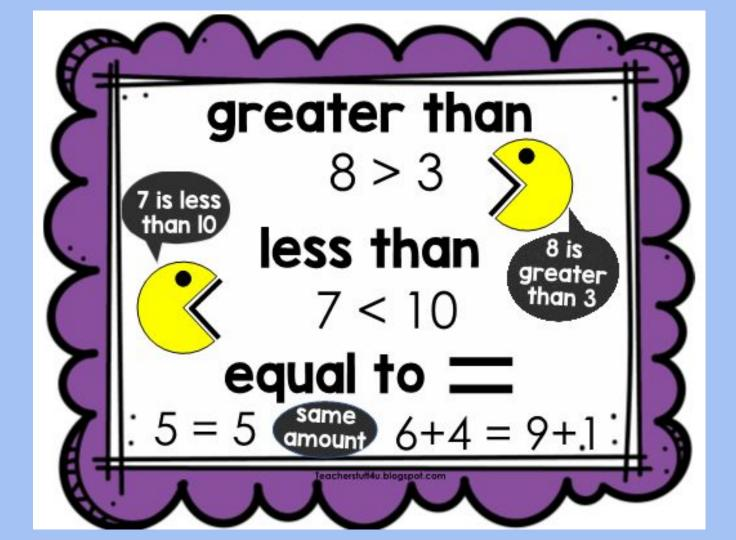
<u>I can</u> tell the number which is greater than.

<u>I can</u> tell when numbers are equal, or the same.









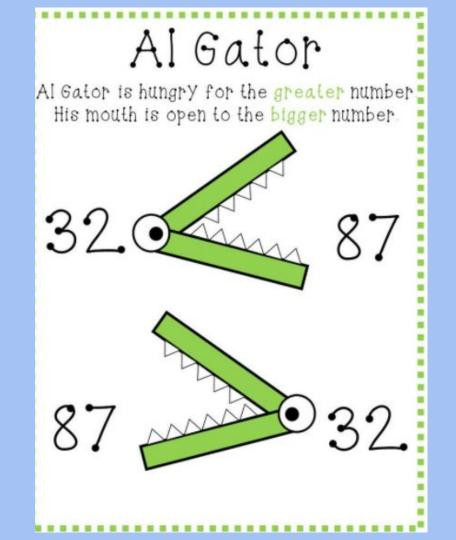
(Click on the image for a hotlink.)


Ready for a Brain Pop Jr. on Comparing Numbers? Let's listen and learn!



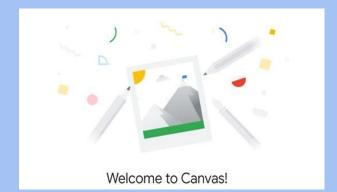


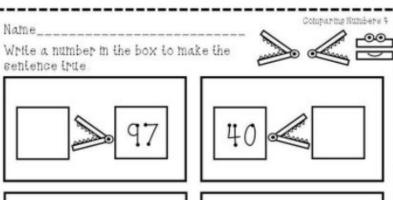
Comparing Numbers

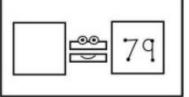


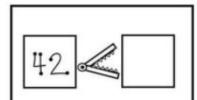


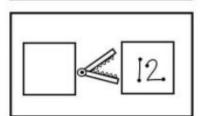
(Click on the image for a hotlink.)

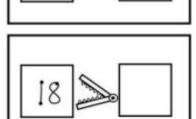









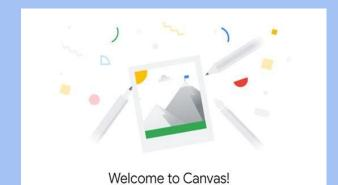




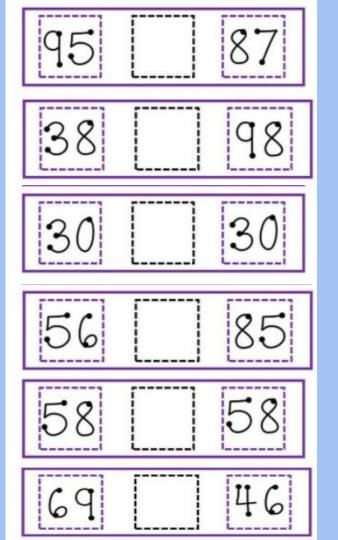
2



(Click on the image for a hotlink.)



Choose the correct symbol by dragging it and placing it between the two two-digit numbers.









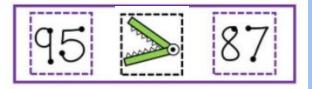






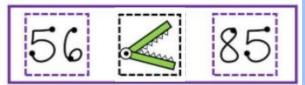



























Great Job Comparing Numbers First Grade Friends!

Let's finish today with some GoNoodle!

(Click on the image for a hotlink.)

